



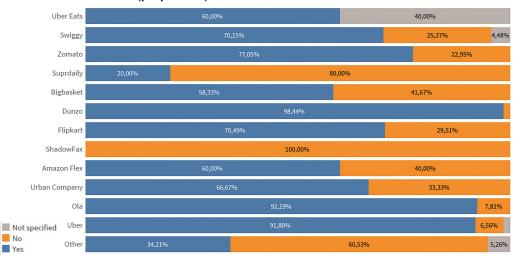


GIG ECONOMY AROUND THE WORLD **India**

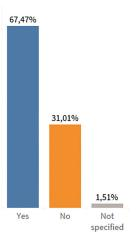


Indian; male (96%); 20-29 years old (70%); food deliverer; 4+ people in the household (74%); has Plus 2 or equivalent or a 3 year degree (76%); feels overqualified (78%).

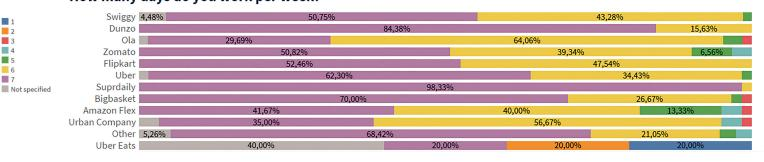
Workers with a contract (per platform)



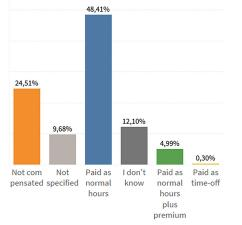
Do you work for a platform full-time?

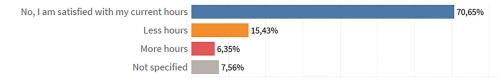


How many days do you work per week?

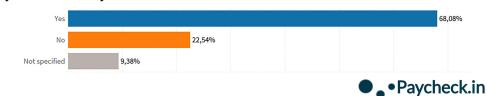


If you work overtime, how is this compensated? Would you prefer to work more or less hours per week than you usually do?





Is your income likely to be unstable or uncertain?



3

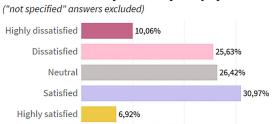
5

6

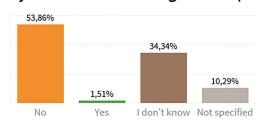
Do you receive your pay on time?



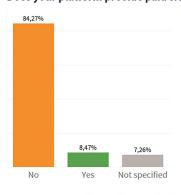
How satisfied are you with your pay?



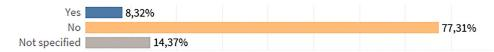
Is your work for a platform covered by a Collective Labour Agreement (CLA)?



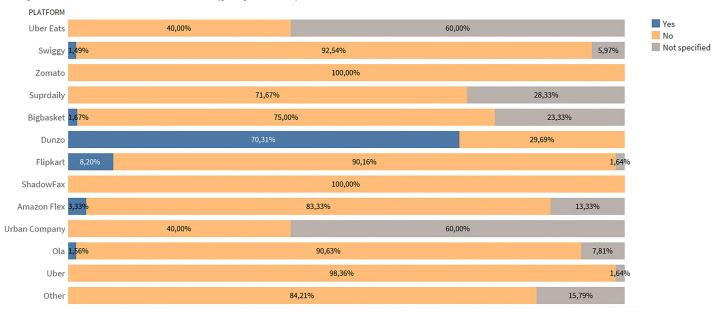
Does your platform provide paid sick leave?



Are you a member of a Trade Union?



Are you a member of a Trade Union? (per platform)



ABOUT THE SURVEY

3.042 valid surveys on Platform workers' working conditions were collected in **5 countries** from April to September 2020.

Due to Coronavirus, data collection is limited.

In India 663 surveys were collected.

% of surveys per Platform

